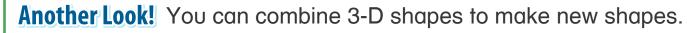
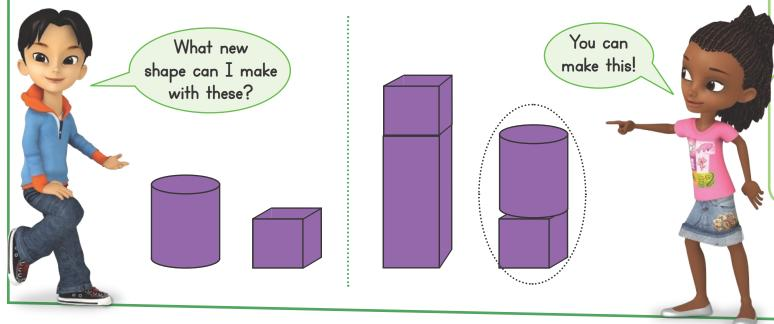
Name_

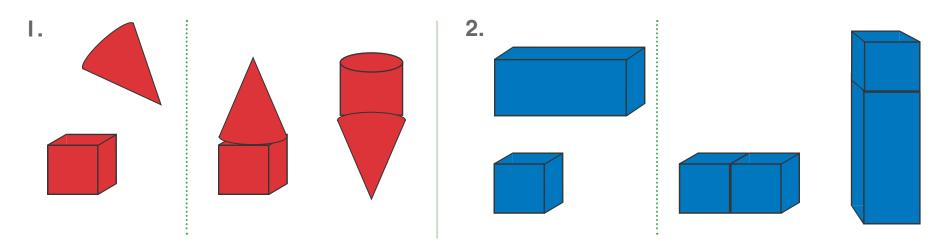




Homework & Practice 14-8 Compose with 3-D Shapes

HOME ACTIVITY Ask your child to show you how to make a new 3-D shape by using household objects such as shoe boxes, soup cans, and funnels.

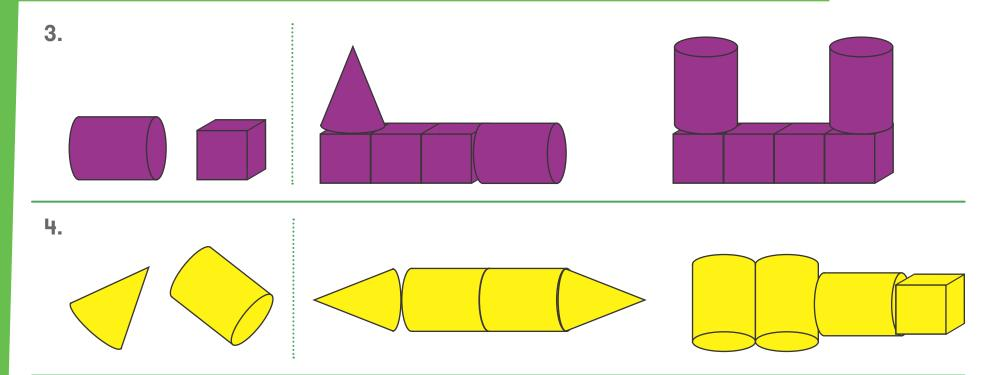
Look at the two 3-D shapes. Circle the new shape you can make when combining the shapes.



Topic 14 | Lesson 8

Digital Resources at PearsonRealize.com

The first two 3-D shapes can be used over and over to make new 3-D shapes. Circle the new shape that could be made by using the first two shapes.



 5. Higher Order Thinking Ramon wants to make a rectangular prism with 5 cubes. Can he do this? Explain. Draw cubes to show your answer.

